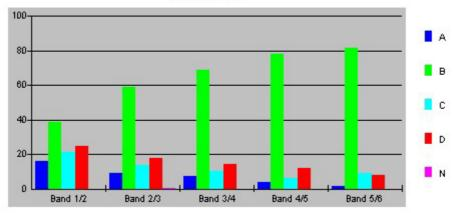
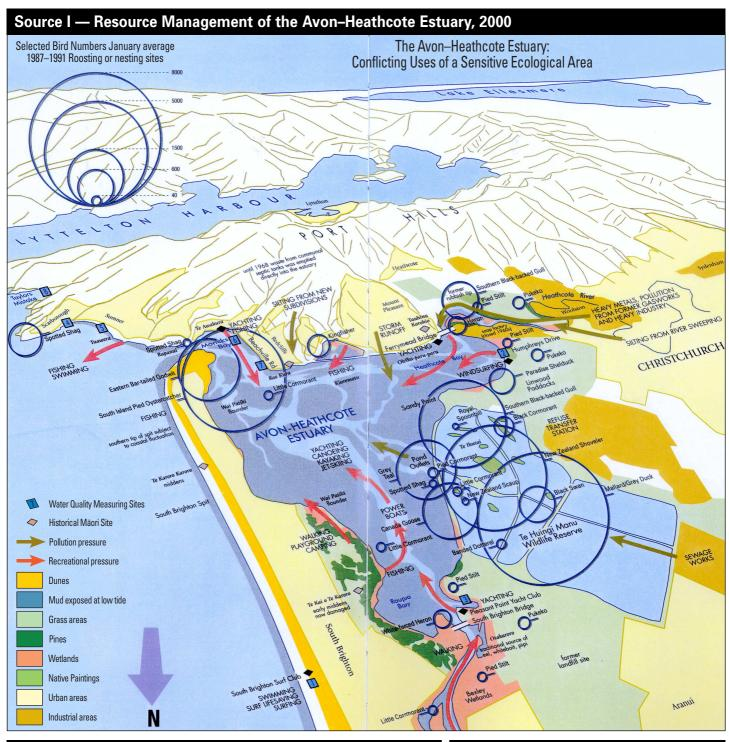
Question 13

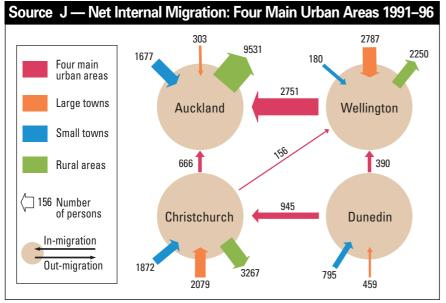
Choice	Band 1/2	Band 2/3	Band 3/4	Band 4/5	Band 5/6
Α	15.8	8.9	7.1	3.7	1.8
В	38.6	59.1	68.6	77.8	81.4
С	21.1	13.8	10.3	6.3	8.8
D	24.6	17.8	14	12.1	8
N	0	0.4	0	0	0

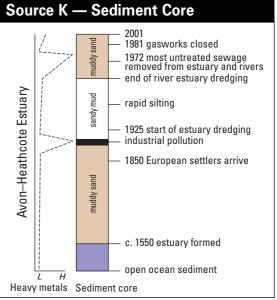
Question 13



The table and graph show, for the groups of students whose marks in the examination corresponded to the borderline between two bands, what percentages of each group selected the responses A, B, C and D. N is used to identify: No valid response.







Page 4